

Daily Derivatives & Market Report

CONTENTS

Page No.	Particulars
2	Market Summary
3	Nifty Futures – Derivatives Snap
4	Bank Nifty Futures – Derivatives Snap
5	Activity in Nifty Options
6	What do Nifty Technical suggest
7	Derivative Analysis
8	Disclaimer

Index Trend Analysis

Pivot(Daily)	Close	S2	S1	Pivot	R1	R2	Daily	Weekly	Monthly
Nifty	10887	10734	10811	10854	10930	10973	Buy	Neutral	Buy
Sensex	36318	35807	36063	36206	36462	36605	Buy	Neutral	Buy
Nifty Futures	10770	10671	10720	10770	10820	10870	Buy	Neutral	Neutral
Bank Nifty	27401	27258	27329	27388	27460	27519	Buy	Buy	Buy
CNX IT	14659	14112	14385	14535	14809	14959	Neutral	Neutral	Neutral
CNX Midcap	17705	17605	17655	17689	17738	17772	Buy	Neutral	Neutral
CNX Small Cap	6450	6380	6415	6434	6469	6489	Buy	Neutral	Sell



Market Summary

Domestic Indices	Close	Points	% Chg
SENSEX	36318.3	464.8	1.3
NIFTY	10886.8	149.2	1.4
MIDCAP	15190.2	88.0	0.6
SMLCAP	14638.4	102.3	0.7
BSEFMC	12043.0	105.4	0.9
AUTO	20041.3	91.0	0.5
POWER	1960.1	6.1	0.3
REALTY	1851.4	31.2	1.7
BSE IT	14484.8	424.0	3.0
BANKEX	30681.8	132.3	0.4
OILGAS	13334.4	222.9	1.7
METAL	11191.9	185.8	1.7

Currency Futures	Close	Pre. Pts	% Chg
29-Jan-19 EUR-INR	81.41	81.51	-0.13
29-Jan-19 USD-INR	71.13	71.03	0.15
29-Jan-19 GBP-INR	91.38	91.30	0.08
29-Jan-19 JPY-INR	65.61	65.80	-0.29

Advance/ Decline	Adv	Dec	Un Ch.
NSE	1136	626	123
BSE	1549	1022	164

FII/DII Capital Mkt*	Buy	Sell	Net
FII	4249	4089	160
DII	3713	3295	417

*NOTE: - FII AND DII data figure is provisional

Market Commentary

Bulls made comeback on Dalal Street on Tuesday, with both the larger peers ending the trading session with strong gains of around 1.30% each. After a fabulous start, the key indices remained firm throughout the session, as India's retail inflation based on Consumer Price Index (CPI) continued its easing trend for third straight month in December mainly on account of sliding prices of fruits, vegetables and fuel. CPI softened to an 18-month low of 2.19% in December 2018 as compared to 2.33% in November and 5.21% in December 2017. The inflation has remained below the RBI's medium-term target of 4% for the fifth straight month and it fell to its lowest level since June 2017 of 1.46%. Investors remained encouraged amid reports that the government is considering credit guarantee for term loans of up to Rs 100 crore as well as interest subsidy on loans up to Rs 1,000 crore for electronic manufacturing companies under the new policy in works.

On the global front, European markets were trading in green, as Germany's wholesale prices rose at a slower pace in December. The data showed wholesale price inflation slowed to 2.5% in the month, from 3.5% in November. The traders overlooked reports that Eurozone's industrial production decreased at a faster-than-expected pace in November. Industrial production decreased a seasonally adjusted 1.7% from October, when it edged up 0.1%, revised from 0.2%. On a year-on-year basis, industrial production fell a calendar adjusted 3.3% in November after a 1.2% increase. Street had predicted a 2.1% slump.

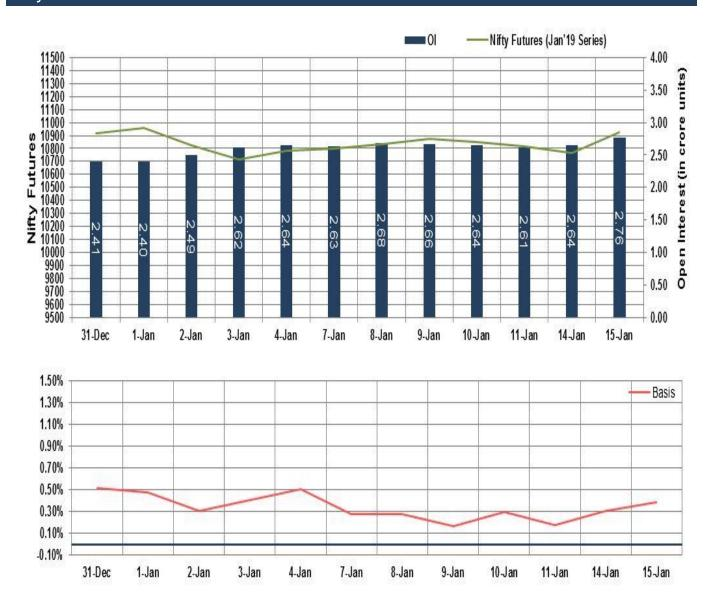
Market Turnover & FII Derivative Data

Market TO	Current	Previous	Net%
BSE CASH	2434	2735	(11)
NSE CASH	27886	24924	12
NSE FO	613406	504355	22

FII Derivatives	Buy	Sell	Net
Ind. Futures	3807	2653	1153
Ind. Options	63882	63688	194
Stk. Futures	12010	11415	595
Stk. Options	6815	6606	208

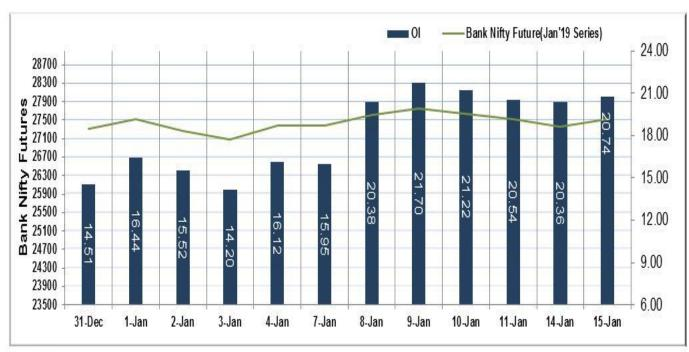


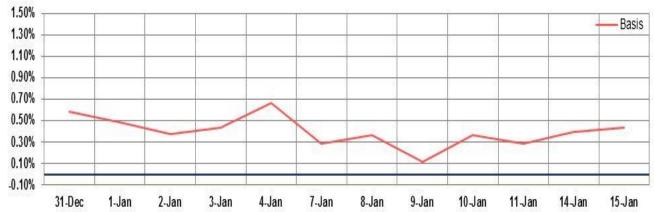
Nifty Futures





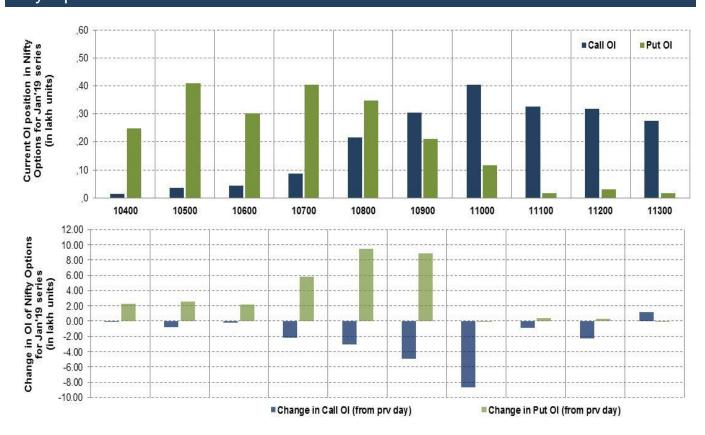
Bank Nifty Futures







Nifty Options



Note – Change in OI of Nifty Options refers to change from previous trading day Source-NSE, SIHL Derivatives Research (Institutional Equities)

- → Among Nifty calls 11,000 SP from the Jan month expiry was the most active call with a reduction of 0.87 million in open interest.
- → Among Nifty puts, 10,500 SP from the Jan month expiry was the most active put with an addition of 0.26 million open interests.
- → The maximum OI outstanding for Calls was at 11,000 SP (4.05mn) and that for Puts was at 10,500 SP (4.09mn)

Tuesday, January 15, 2019 5



Nifty Technical & Indices Levels



Nifty Cash prices have settled at 10886.8 up by 1.39 percent from the previous close. On the upper side it has resistance of 10950 and 11000 levels, while lower side it has support of 10850 and 10800 levels. Intraday traders should be cautious and take position accordingly.



7

Fresh Longs ↑ Open Interest ↑ Pr							
Script	Prev. OI	Cur. OI	% Chg. OI	LTP	Price % Chg		
DCBBANK	4,365,000	5,283,000	21.03	183.10	1.22		
GODFRYPHLP	584,500	662,900	13.41	988.35	6.94		
COLPAL	1,334,200	1,482,600	11.12	1332.50	1.44		
HEXAWARE	2,754,000	3,010,500	9.31	321.70	1.32		
Short-Covering ↓ Open Interest	↑ Price						
Script	Prev. OI	Cur. OI	% Chg. OI	LTP	Price % Chg		
INFY	35,625,600	33,411,600	-6.21	726.95	3.84		
TCS	13,923,250	12,889,500	-7.42	1870.10	2.78		
HDFC	26,285,000	24,329,500	-7.44	1999.25	1.15		
PIDILITIND	2,523,000	2,330,000	-7.65	1172.45	3.03		
Fresh Shorts ↑ Open Interest ↓ P							
Script	Prev. OI	Cur. OI	% Chg. OI	LTP	Price % Chg		
AJANTPHARM	564,500	626,500	10.98	1165.75	-1.29		
CEATLTD	960,000	1,052,800	9.67	1231.00	-2.53		
NIITTECH	1,838,250	1,972,500	7.30	1192.15	-0.16		
DABUR	12,728,750	13,650,000	7.24	428.70	-1.33		
Long Unwinding → Open Interest	Long Unwinding ◆ Open Interest ◆ Price						
Script	Prev. OI	Cur. OI	% Chg. OI	LTP	Price % Chg		
GLENMARK	3,799,000	3,719,000	-2.11	669.10	-0.03		
MARICO	7,589,400	7,404,800	-2.43	383.80	-0.10		
JETAIRWAYS	5,678,200	5,524,200	-2.71	273.50	-1.74		



Disclaimer:

The Information provided by SMS or in newsletter or in any document has been prepared by Shah Investor's Home Ltd (SIHL). The Information provided by SMS or in newsletter does not constitute an offer or solicitation for the purchase or sale of any financial instrument or as an official confirmation of any transaction. The information contained herein is from publicly available data or other sources believed to be reliable, but we do not represent that it is accurate or complete and it should not be relied on as such. SIHL or any of its affiliates/ group companies shall not be in any way responsible for any loss or damage that may arise to any person from any inadvertent error in the information contained in this report or SMS. This Information provided by SMS, reports or in newsletter is provided for assistance only and is not intended to be and must not alone be taken as the basis for an investment decision. The user assumes the entire risk of any use made of this information. Each recipient of this Information provided by SMS, report or in newsletter should make such investigation as it deems necessary to arrive at an independent evaluation of an investment in the securities of companies referred to in this information provided by SMS, report or in newsletter (including the merits and risks involved), and should consult his own advisors to determine the merits and risks of such investment. The investment discussed or views expressed may not be suitable for all investors. This information is strictly confidential and is being furnished to you solely for your information.

The information should not be reproduced or redistributed or passed on directly or indirectly in any form to any other person or published, copied, in whole or in part, for any purpose. The information provided by report or SMS is not directed or intended for distribution to, or use by, any person or entity who is a citizen or resident of or located in any locality, state, country or other jurisdiction, where such distribution, publication, availability or use would be contrary to law, regulation or which would subject SIHL and affiliates/ group companies to any registration or licensing requirements within such jurisdiction. The distribution of this Information provided by SMS or in newsletter in certain jurisdictions may be restricted by law, and persons in whose possession this Information provided by SMS or in newsletter comes, should inform themselves about and observe, any such restrictions. The information given or Information provided by SMS, report or in newsletter is as of the date of the issue date of report or the date on which SMS provided and there can be no assurance that future results or events will be consistent with this information. This information is subject to change without any prior notice. SIHL reserves the right to make modifications and alterations to this statement as may be required from time to time. However, SIHL is under no obligation to update or keep the information current.

Nevertheless, SIHL is committed to providing independent and transparent recommendation to its client and would be happy to provide any information in response to specific client queries. Neither SIHL nor any of its affiliates, group companies, directors, employees, agents or representatives shall be liable for any damages whether direct, indirect, special or consequential including lost revenue or lost profits that may arise from or in connection with the use of the information. Past performance is not necessarily a guide to future performance. The disclosures of interest statements incorporated in the Information provided by SMS, report or in newsletter are provided solely to enhance the transparency and should not be treated as endorsement of the views expressed in the report. The analyst for this report certifies that all of the views expressed in this report accurately reflect his or her personal views about the subject company or companies and its or their securities, and no part of his or her compensation was, is or will be, directly or indirectly related to specific recommendations or views expressed in this report.

About Us:

Shah Investor's Home Ltd (SIHL) is an ISO 9001:2008 Certified financial Services Company established in 1994 at Ahmadabad, Gujarat. Customer satisfaction is guaranteed through our diversified product portfolio, professional management and customer first attitude. SIHL was the first broking house in Gujarat with membership in National Securities Depository Ltd (NSDL) and was the first broking name providing services in NSE F&O in Ahmedabad. Today, SIHL ranks among the top most players in Gujarat in retail stock broking area with 45 branches, 350 franchisee across India and providing service to more than 1.25.000 clients.